

SUMMER 2016

Setting up a summer program for students is oftentimes a lot of work! Aside from the staffing issues that many school districts and agencies face, the learners qualifying for extended school year services not only need structure, but also fun and engaging activities to motivate them to participate.

School staff members frequently struggle with how to maintain skills of their summer program students without it being a ton of work. They need to plan and teach in the short period of time they have to deliver the services.

Numerous school districts and camps have found a simple solution that has reduced their prep time for summer services, improved their teaching, and highly engaged their students and staff in multisensory instruction.

The new director of the Hartford Autism Regional Program (HARP), Jessica Poludin, planned out her 4week summer program (Mondays through Thursdays) in a very creative way using the methodology of T.H.E. P.A.C.T. The first step was **identifying the instructional topics** for each week of the summer program:

Week 1: The Great Outdoors

Field Trip: Silver Lake

Week 2: Underwater Adventure Field Trip: Echo Center

Week 3: Animal Oasis Field Trip: Retreat Farm

Week 4: Things That Grow

Field Trip: Wellwood Orchards

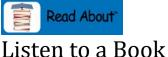
The next step was **identifying the consistent activities and lessons** to be used to Learn About, Read About, Write About, and Talk About **ANY of the weekly topics** – regardless of the week. Here is what was planned:

MONDAYS



Build a Collage Listen to a Dictionary Vocabulary BINGO

TUESDAYS





Take Field Trip Photos (related to the topic) Write Sentences in Journal Notebook (about the field trip)



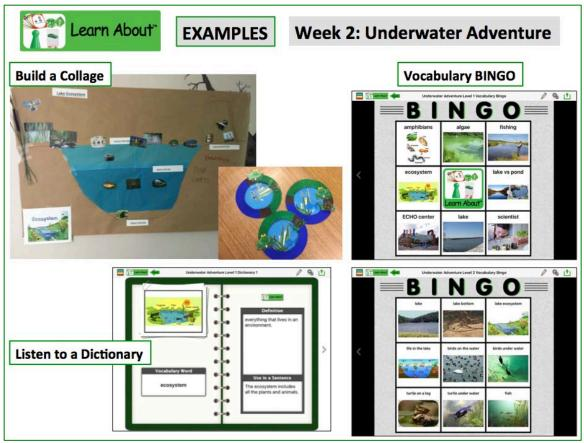
Answer Questions

JULY 2016						
SUN	MON	TUE	WED	THU	FRI	SAT
	 Build a Collage Listen to Dictionary Vocabulary BINGO 	Read About Listen to a Book	Write About Take Field Trip Photos Write Sentences in Notebook	Cive an Opinion Answer Questions	1	2
3	Week	1: The Gr	eat Outdo 6	ors 7	8	٥
	Week 2: Underwater Adventure					,
10	11	12	13	14	15	16
17	Weel 18	x 3: Anima 19		21	22	23
17	Week 4: Things That Grow				22	٢J
24	25	26	27	28	29	30
31						


Simple Program Planning Using T.H.E. P.A.C.T.

The staff then **identified the content for each of the four topics** and **created the lessons for each of the topics using the same module activity sets**.


Here are photo examples for each of T.H.E. P.A.C.T. modules:



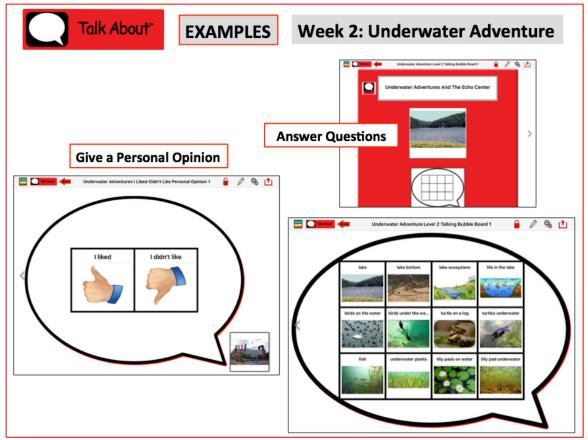
Consistent Vocabulary-Building Activities - Regardless of Topic



Consistent Literacy Activities - Regardless of Topic



Consistent Writing Activities - Regardless of Topic



Consistent Sharing Activities - Regardless of Topic

Each week of the summer program, the staff knew WHAT they were doing EACH day, HOW they were doing it, and WHAT materials they were using – regardless of the weekly topic!

It left no questions.

The summer program was extremely **organized**, yet also very **creative** and **fun**.

Week after week, these learners were anchored in their instruction and were successful when focusing on <u>WHAT</u> they were learning, reading, writing, and talking about – not on <u>HOW</u> they were doing it.

You, too, can implement these principles with this easy formula to teach anything!

Hoping you are having a wonderful summer, **Phyl**